Collecting Academic and Behavior Data at Home

Special Education Mediation Services









Today's Training Team

Beth Kohler Diane Kullis

Special Education Mediation Services



Grant-Funded

A Grant-Funded
Initiative of the
Michigan
Department of
Education Office of
Special Education
(OSE).

Free

Offer FREE mediation, IEP facilitation and collaborative communication training to schools and parents across Michigan.

Federally Mandated

Enables the OSE to meet its obligation under the IDEA to provide statewide mediation services at no-cost to schools and parents to resolve special education disputes.



Today's Discussion

During today's presentation, we will share information on the most common issues with regard to data, the realities of data collection during remote learning, and how you can support progress monitoring at home during the COVID 19 pandemic and beyond.





Today's Topics

The topics covered will include:

- How is progress on IEP goals supposed to be measured?
- How to determine what data needs to be monitored and collected.
- Practical tips for collecting quantitative and qualitative data.
- How to track questions or observations you might want to raise with the IEP team regarding "How is your student doing at home during remote instruction?"





Progress on IEP Goals





- Your child's IEP shall include an annual goal for goals.
- Data collection as part of the IEP is most commonly referred to as Progress Monitoring.
- Each goal must have short-term objectives or benchmarks smaller steps to help the student meet the goal.
- If you are not sure what the smaller steps are, you can ask the IEP team or their case manager, "What skills should my child be learning to make progress toward this goal?"



Present Level of Academic Achievement and Functional Performance (PLAAFP)

The PLAAFP should include:

- Present levels that are used to create the goals.
- Information related to the most recent evaluations and current classroom data.
- Pertinent information regarding the student's needs.
- Qualitative as well as quantitative data.



How is Progress Measured?

- Each goal should be measurable.
- Each goal should describe the skill or behavior the student is going to learn, increase or master.
- Each goal should clearly outline the level of performance the student is expected to achieve to meet the goal.
- Each goal should include a statement of how often the data should be collected.



Measurable or Not Measurable

Draw Read orally Understand Maintain

Turn in Retell State Feel

Determine Match Develop List

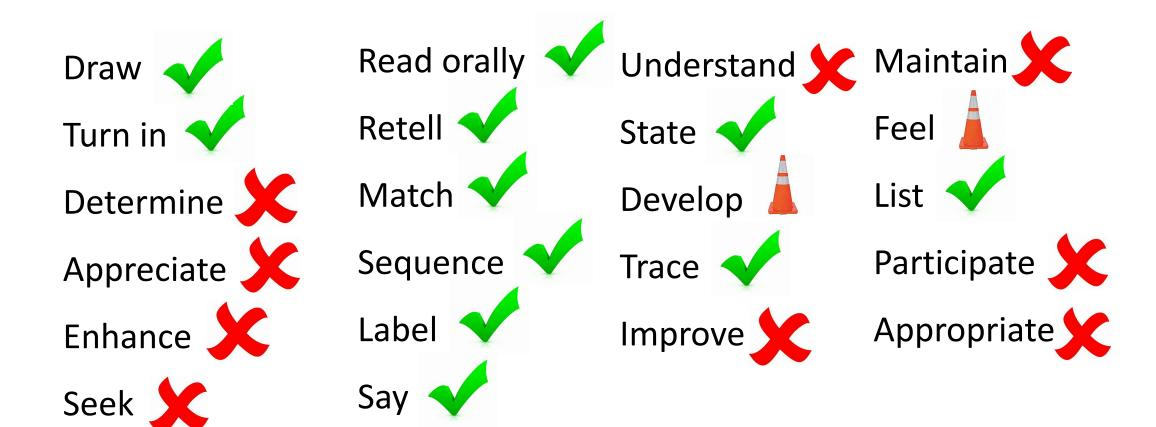
Appreciate Sequence Trace Participate

Enhance Label Improve Appropriate

Seek



MEASURABLE OR NOT MEASURABLE





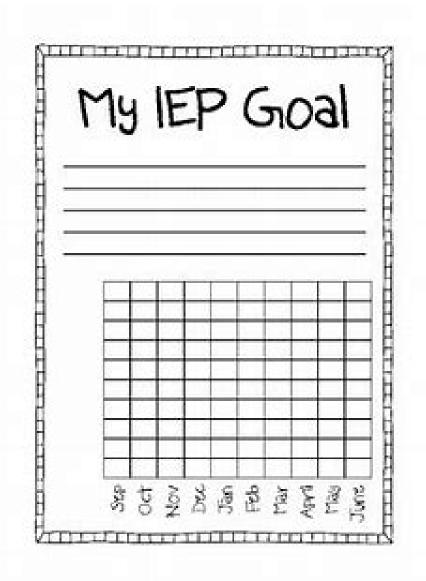


Questions or Observations to Share

- As you review your student's goals, to the best of your ability, you need to determine if they are measurable.
- or cover skills that you feel are appropriate to meet your student's needs, you have the right to request an IEP meeting or a meeting to develop an amendment to discuss, update and/or revise the goals.



Determining Data to Be Collected





Determining Data to Collect

- In the time of the COVID shutdowns and the school districts who
 have chosen to safe-start school virtually, rather than a face-toface or in-person schooling option, the parents have often
 become the student's instructional support.
- The situation has often given the parents the opportunity to provide progress monitoring on their student's goals.
- The parent's goal monitoring may differ from the school staff's monitoring because of the differences in the at-home vs school programming setting.







Quantitative and Qualitative Data



Data Collection Methods

Quantitative Data	Qualitative Data
 Can be counted, measured and expressed using numbers 	Descriptive and conceptual
 Is objective, to-the-point and conclusive 	 Categorized based on traits and characteristics
 Suitable for data analysis 	 Non-statistical, typically unstructured or semi- structured in nature
 Can be used to ask "how much" or "how many" 	 Can be used to ask the question "why"
o Close-ended	o Open-ended
 Often generated through tests 	 Often generated through observations and notes

https://learn.g2.com/qualitative-vs-quantitative-data



Quantitative Data

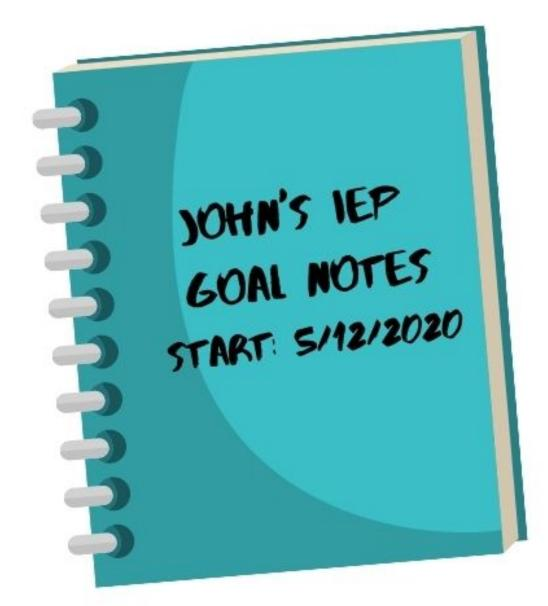
- Numerical data in the form of counts or numbers, such as number correct on a worksheet
- Tally sheet collecting number of responses for a social or behavioral goal
- Rating scale
- Face-to-face interview on list of closed ended questions



Qualitative Data in an IEP

- Notes from classroom observations
- A student's work sample with comments from their teacher
- Feedback from a teacher about a student's progress without a grade
- Narrative descriptive statements or information that cannot be counted, measured or easily expressed using number
- Tries to answer questions about what actions people take and what motivates them to take those actions

What Could Qualitative Data Look Like?





What Could This Look Like?

May 17 2020: John loved it when he got to see his teacher's face live on Zoom. He especially loved story time today and when Mr. Jones shared a video of a national park. He hated the math work sheet and would fight me on doing it. I also hated math when I was in school and I'm not sure I'm showing him the right way it's supposed to be done. I'm afraid that he is going to fall behind in math because of this. I'm also noticing he's not talking as much as he used to. He's very excited during Zoom time, but it's hard for him to wait his turn and click on the right buttons to raise his hand or unmute. I get frustrated helping him too!



What Could This Look Like?

May 17 2020: John loved it when he got to see his teacher's face live on Zoom. He especially loved story time today and when Mr. Jones shared a video of a national park. He hated the math work sheet and would fight me on doing it. I also hated math when I was in school and I'm not sure I'm showing him the right way it's supposed to be done. I'm afraid that he is going to fall behind in math because of this. I'm also noticing he's not talking as much as he used to. He's very excited during Zoom time, but it's hard for him to wait his turn and click on the right buttons to raise his hand or unmute. I get frustrated helping him too!



9 0	IEP Goal Data Sheet Page 1 c							1_of_1_	
17 th	#	Goals/objectives	od of ement	Dates				Week total	
IEP date			Method of measurement	8/29/16	8/30/16	8/31/16	9/1/16	9/2/16	Master
School year: 2016-2017 IE	1	Given a list of sight words, June will orally read 20 third-grade sight words with a 90% accuracy for 4 out of 5 consecutive data collection days by 5-2-17.	%	60%	-	90%	100%	90%	00° K
	2	Given writing prompts, June will write three 5-word sentences with correct grammar and punctuation 4 out of 5 times a week over 3 consecutive weeks by 5-2-17.	Rate	South Bridge	III CONTROLES	GORNOROES CONTRACTOR	1 Southerices	II South Bridges	4.5 days
	3	Given daily math problems, June will correctly complete 50 single-digit addition problems, achieving an 80% weekly average for 3 consecutive weeks by 5-2-17.	%	60%	60%	90%	80%	90%	100%
June White	4	Given Independent work, June will work Independently for 10 minutes with less than 2 verbal prompts 4 out of 5 consecutive days by 5/2/17.	Prompt	Te Hay		16 to the	1 1 1 1 1 1 1 1 1 1 1 1 1 1 1 1 1 1 1	/ .	4/5 40/4 4/5 40/5
Name:									

What Could Quantitative Data Look Like?



Sample Goal

Sample goal:

John Pupil will correctly add 16 of 20 mixed two-digit addition (with and without regrouping) problems in three of four consecutive trials.

- 1. Is the goal measurable?
- 2. What data will you need to collect?
- 3. What additional data, besides the number correct on each of the trials, could you collect?



IEP Goal Objectives

- In Michigan, IEP goals include at least two objectives. These break down the goal into manageable skills. For the yearly goal (Oct. 2020 to Oct. 2021)
- John Pupil will correctly add 16 of 20 mixed two-digit addition (with and without regrouping) problems in three of four consecutive trials.
- Objective 1: John will correctly add 16 out of 20 two-digit addition problems without regrouping in three of four consecutive trials by January, 2021.
- Objective 2: John will correctly add 16 out of 20 two-digit addition problems with regrouping in three of four consecutive trials by May, 2021.



Data Need to Collect

- 1. How many problems John gets correct on each trial.
- 2. How many of the trials does he achieve 16 out of 20 problems correct?
- 3. Which type of problem is he getting wrong? With regrouping or without regrouping? Or a mix of both?
- 4. Are there certain numbers or number combinations that he seems to have trouble understanding?
- 5. Has he mastered this goal? Is he able to complete all three trials at more than 80%,? So is he ready for another goal?
- 6. Is 80% (16 out of 20) a high enough mastery goal? Should it be 100%?



SAMPLE WORKSHEET

11	92	62	49	23
<u>+ 9</u>	<u>+ 4</u>	<u>+ 7</u>	<u>+ 9</u>	<u>+ 9</u>
✓ 21	96	69	√ 57	4 34
83	52	18	93	39
<u>+ 6</u>	<u>+ 5</u>	<u>+ 2</u>	<u>+ 5</u>	<u>+ 6</u>
89	57	20	98	√ 44
14	72	59	12	27
+ 2	+ 9	<u>+ 5</u>	<u>+ 1</u>	<u>+ 1</u>
16	√ 82	√ 66	13	38
56	69	21	81	82
<u>+ 5</u>	<u>+ 5</u>	<u>+ 3</u>	<u>+ 4</u>	<u>+ 8</u>
61	√ 63	24	85	90



Sample Skills Data Sheet for Goal

Trial	# without regrouping	# with regrouping	Total Correct	
	/# attempted	/# attempted		
1	10/10	3/10	13/20	
2				
3				
4				

1. Did you notice any pattern in the problems he got wrong?



Sample IEP Goal

Annual Goal:

Student will sit, attend to and participate in large group activities (remaining seated, imitating actions, making choices, following directions, attempting/completing tasks) for 30 minutes with no more than 2 prompts in 7 out of 10 opportunities as recorded on teacher made chart by the annual review of the IEP.

1. What data will you need to collect?



DATA NEED TO COLLECT

This goal is more complicated in the data to collect:

- Remaining seated
- Imitating actions
- Making choices
- Following directions
- Attempting tasks
- Completing tasks
- 30 minute time limit
- Two prompts
- 7 out of 10 opportunities



Quantitative or Qualitative

- Remaining seated?
- Imitating actions?
- Making choices?
- Following directions?
- Attempting tasks?
- Completing tasks?
- Is the student supposed to meet all of the 6 listed tasks during each 30 minute session to be successful?
- What is a prompt?
- What does 7 out of 10 opportunities mean? Seven different large group activities?

Sample Skills Sheet for Goal

Attempts	Remaining seated	Imitating actions	Making choices	Following directions	Attempting tasks	Completing tasks	Completed 30 minutes	# of prompts
1								
2								
3								
4								
5								
6								
7								
8								
9								
10								





Questions and Observations

Questions to Consider

What went well during the remote learning periods?



What were some of the struggles during the remote learning periods?

What concerns do you have for this school year?

What challenges are you having?

What type of support do you feel your family needs to be successful if learning from a distance?



Additional Questions to Consider



How is your student doing at home during remote instruction?



How is your student reacting to their in-person school setting?





Services

1-833-Kids1st (833-543-7178)



Program information



Website

516 S. Creyts, Suite A Lansing, MI 48917

Phone: 517.334.0034

Fax: 517.220.4181

Email: info@MiKids1st.org

MiKids1st.org

We are here to support you!





@michiganallianceforfamilies

/MichiganAlliance

For more information visit:

https://www.michiganallianceforfamilies.org

Call: 800-552-4821

En Español 313-217-1060

Statewide Email: info@michiganallianceforfamilies.org





Michigan Alliance for Families

Michigan Alliance for Families is an IDEA Grant Funded Initiative of the Michigan Department of Education, Office of Special Education, and Michigan's federal Parent-Training and Information Center (PTIC) funded by U.S. Department of Education, Office of Special Education Programs (OSEP).

www.michiganallianceforfamilies.org 1-800-552-4821 info@michiganallianceforfamilies.org









